

Earnings Release Q3 and 9MFY21





Certain statements in this presentation describing the Company's objectives, projections, estimates and expectations may be 'forward looking statements' within the meaning of applicable laws and regulations.

Although our expectations are based on reasonable assumptions, these forward-looking statements may be influenced by numerous risks and uncertainties that could cause actual outcomes and results to be materially different from those expressed or implied. The Company takes no responsibility for any consequence of decisions made based on such statements and holds no obligation to update these in the future.

The past financial figures have been regrouped or reclassified as per the current grouping, where ever necessary.

Table of Contents



01. Key Highlights

- **02.** Financial Performance
- **03.** Operational Performance
- **04.** Acquisition Update
- **05.** New Initiatives
- **06.** Awards and Accolades
- **07.** Corporate Social Responsibility
- **08.** Budget Highlights
- **09.** Annexures



Key Highlights

Key Highlights



Sales Volume

- Sales Volume Growth for the Quarter 14% YOY
- Highest ever Quarterly Sales Volume at 5.8 MnT

Operational Performance

EBITDA/T for the quarter Rs. 1172 and for nine months Rs. 1397

Debt Position

- Repayment of Gross Debt Rs. 626 cr during the quarter and Rs. 1379 cr for YTD
- Net Debt/EBITDA at 0.56x

Capacity Addition

- Installed Capacity increased to 28.5 MnT {Debottlenecking (MnT) : Bokaro-1.1, BCW- 0.4, KCW- 0.4, Alsthom- 0.1}
- Commercialisation of clinker line of 3 MnT at RGP (Odisha) in Oct'20
- Trial run Production at BCW (West Bengal) started in Dec'20



Financial Performance



Particulars	Q3FY21	Q3FY20	YoY
Sales Volume (MnT)	5.80	5.10	14%
Revenue from Operations (Rs. Cr.)	2857	2418	18%
EBITDA (Rs. Cr.)	691	457	51%
EBITDA (Rs./T)	1172	885	32%
Profit Before Tax (Rs. Cr.)	317	25	1168%
Profit After Tax (Rs. Cr.)	183	26	603%



Particulars	9MFY21	9MFY20	YoY
Sales Volume (MnT)	14.26	14.12	1%
Revenue from Operations (Rs. Cr.)	7241	7191	1%
EBITDA (Rs. Cr.)	2007	1598	26%
EBITDA (Rs./T)	1397	1112	26%
Profit Before Tax (Rs. Cr.)	980	292	236%
Profit After Tax (Rs. Cr.)	603	214	182%



Particulars (Rs. Cr.)	Q3FY21	Q3FY20	YoY
Revenue from Operations	2857	2418	18%
Operating Expenses	2166	1961	10%
EBITDA	691	457	51%
Other Income	46	68	-32%
Depreciation	329	405	-19%
Finance Cost*	91	95	-4%
РВТ	317	25	1168%
PAT	183	26	603%
Cash Profit	569	417	36%
EBITDA Margin [^] (%)	25%	19%	600 bps

*including Forex MTM ^ Excl. Refractory



Particulars (Rs. Cr.)	9MFY21	9MFY20	ΥοΥ
Revenue from Operations	7241	7191	1%
Operating Expenses	5234	5593	-6%
EBITDA	2007	1598	26%
Other Income	142	161	-12%
Depreciation	932	1153	-19%
Finance Cost*	237	314	-25%
РВТ	980	292	236%
РАТ	603	214	182%
Cash Profit	1699	1361	25%
EBITDA Margin [^] (%)	29%	22%	700 bps

*including Forex MTM ^ Excl. Refractory



Particulars (Rs. Cr.)	Dec'20	Sept'20	QoQ
Gross Debt	4587	5213	(626)
Cash & Cash Equivalents *	3188	3223	(35)
Net Debt	1399	1990	(589)
Net Debt/EBITDA (x)	0.56	0.87	

Robust Operating Cash Flow Generation during the year led to Gross Debt Reduction of Rs. 1379 cr YTD.

* Includes MTM value of IEX Investment (increase of ~Rs. 119 cr as compared to 30th Sept'20)

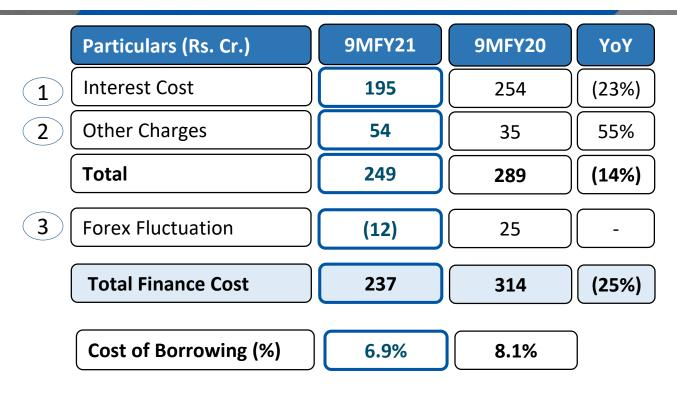
Finance Cost - Quarterly



Q3FY21 Q3FY20 Particulars (Rs. Cr.) YoY **Interest Cost** 69 1 68 1% 2 **Other Charges** 18 29% 14 Total 87 82 6% 3 **Forex Fluctuation** 13 (72%) 4 **Total Finance Cost** 91 (4%) 95 Cost of Borrowing (%) 6.1% 8.0%

Finance Cost – Nine Months



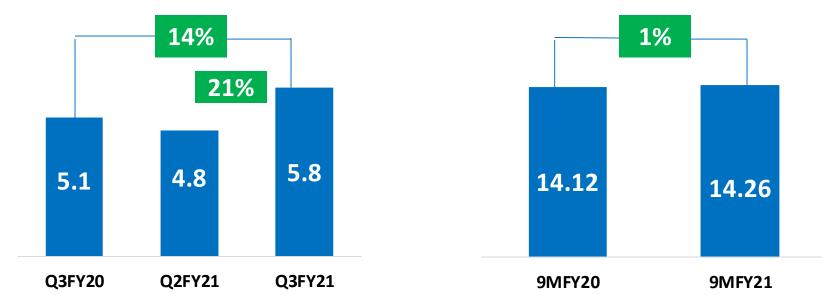




Operational Performance

Sales Volume (MnT)

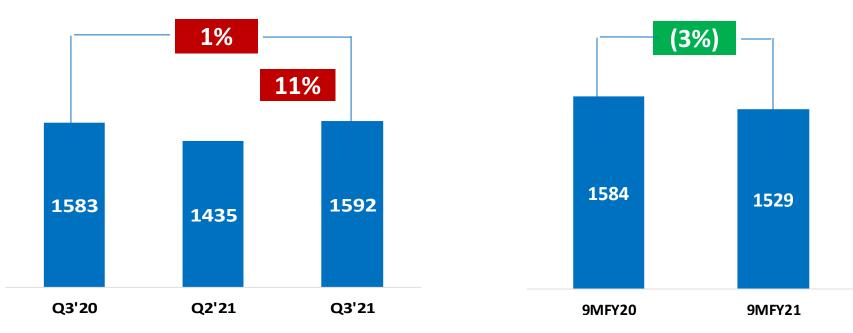




Sales Volume Growth led by strong Demand from Rural segment and Tier-II cities and uptick in Infrastructure spending by government in East and South regions.

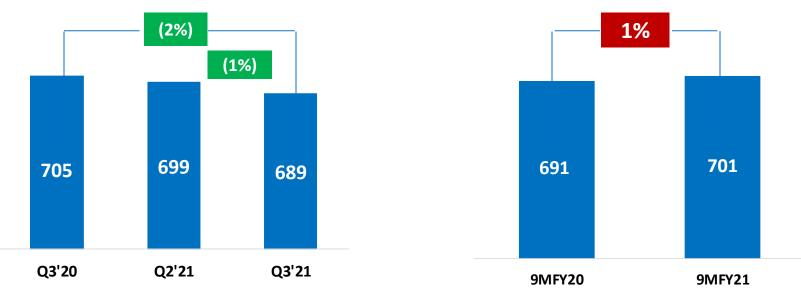
Variable Cost (Rs./T)





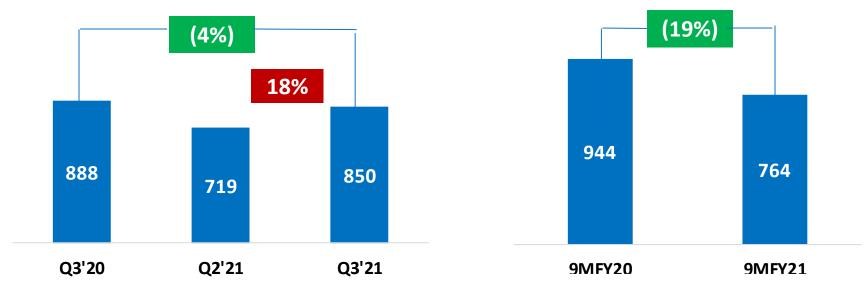
Raw Material Cost (Rs./T)





Clinker Production at new State of the Art Rajgangpur Line 3 from Oct'20 onwards helps in lower cost of Clinker production, thus negating hike in Slag prices (10% increase QOQ).

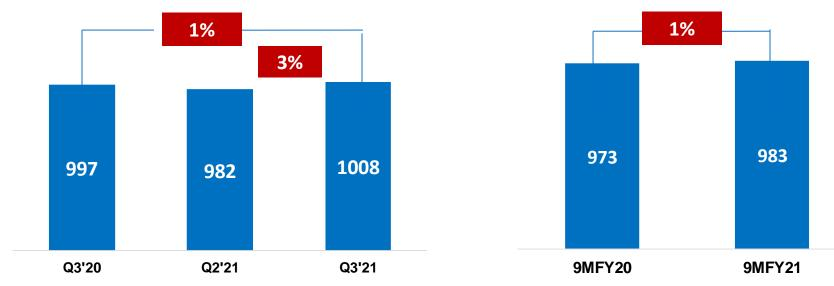




Petcoke – Consumption rate increased to **\$83/T (18% rise QOQ)** during this quarter as against \$70/T in Q2FY21 and \$74/T in Q3FY20.

Logistics Cost (Rs./T)



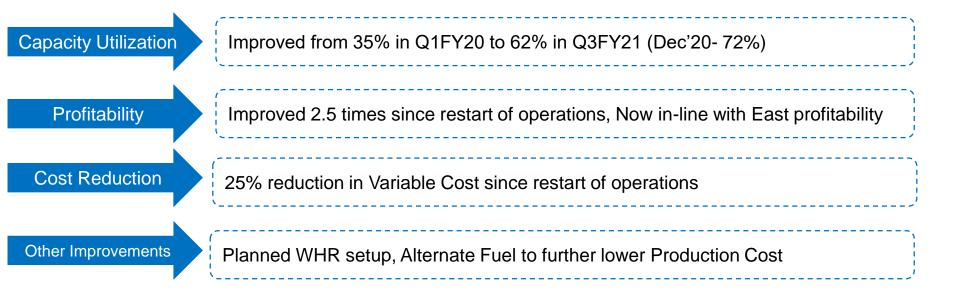


- Increase in Lead Distance
- Lower Direct Dispatch as compared to Last Quarter



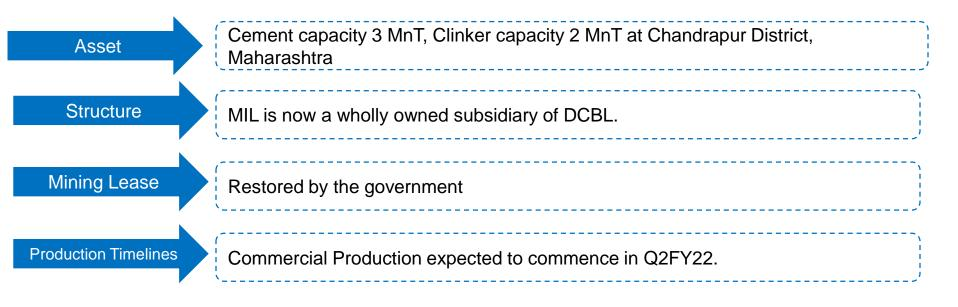
Acquisition Update





DDSPL helping in establishing Dalmia brand in rapidly growing Bihar market





Murli will help strengthen our Footprint in Western region



New Initiatives





Using technology to digitise payment solutions for dealers and retailers



Using technology to help customers understand our products and services easily





Awards & Accolades

Awards and Accolades





DCBL at UN Climate Ambition Summit 2020

- Mr. Mahendra Singhi, MD and CEO, DCBL was invited to speak at the United Nations Secretary General's Climate Ambition Summit 2020.
- He highlighted DCBL's philosophy of 'Clean and Green is Profitable and Sustainable' and shared company's roadmap for becoming carbon negative by 2040.



DCBL bags Tamil Nadu Best Employer Brand Award 2020

- DCBL has been honored with the prestigious **Tamil Nadu Best Employer Brand Award 2020** in a virtual Conference on 4th December 2020.
- The awards have been instituted by **'The Employer Branding Institute'**, a virtual organization of senior leaders in HR with members from across the world.
- The awards are hosted in collaboration with World HRD Congress.

Awards and Accolades





Workplace Management Award for Umrangso and Lanka Units

- Our Umrangso and Lanka units have received the prestigious **5S-Platinum Award** by the **Quality Circle Forum of India,** Chennai Chapter on 11th November'20.
- 5S is a specialized and systematic function for the transformation of workplace through involvement of all employees by understanding good housekeeping and good manufacturing practices.



Our Bengaluru Office receives Gold Rated Certification

- Our office in Bengaluru has been honored with a Gold rated certification as per the Indian Green Building Council (IGBC) at the 18th edition of the Green Building Congress 2020.
- IGBC Green Factory buildings is the first rating programme developed in India. Based on accepted energy and environmental principles, it strikes a balance between known established practices and emerging concepts.



Corporate Social Responsibility

CSR Initiatives – 9MFY21





Livelihood

- 761 women organized into 70 SHG's
- 986 villages benefitted from livelihood enhancement programs
- 250 families facilitated to avail Rs. 250 lakh loan for investing in farm based activity
- DIKSHa- 212 youths completed training with 100% job offers, 644 undergoing training as on 31st Dec'20



Climate Action Water

- 5 check dams, 20 farm ponds, 5 village ponds, 73 acres of drip irrigation
- Enabling Harvesting and Conservation Potential of 102 crore liters of water annually
- Annual harvesting and conservation potential created is 1829 crore liters as on 31st Dec'20

CSR Initiatives – 9MFY21





Climate Action Energy

134 Clean cooking Kitchens, 32 Clean Lighting Solutions, 12600 Saplings Planted
Ensuring reduction in 755 tons of CO₂ emission annually
As on 31st December 2020, 66205 tons of CO₂ emission evaded annually.



Social Infrastructure

- 11907 people reached through Health initiatives, 5530 people benefitted through Helpage India health care project in Cuttack location
- 7 anganwadis and 2 schools supported under happy school project benefitting 1255 children
- Foundation stone laid for construction of Rural Haat in Medinipore
- 775 beneficiaries sensitized on digital literacy



Budget Highlights



Budget Highlights

- National Infrastucture Pipeline (NIP)- Rs. 102 Lakh crore to be spent on 7400 Infra projects by the Government till 2024.
- Bharatmala Pariyojana:- Project Cost Rs. 5.35 Lakh Cr. 13,000 km of roads awarded. 8500 km to be awarded by March 2022.
- Road Economic Corridors- Projects worth Rs. 2.5 Lakh Cr planned in Tamil Nadu, Kerala, West Bengal and Assam.
- Upcoming Metro Projects- 1016 km of Metro under construction in 27 cities like Kochi Metro Phase-II, Chennai Metro Phase-II, Bengaluru Metro Phase 2A & 2B, Nagpur Metro Phase –II, Nashik Metro

Other Updates:-

- Creation of **Development Financial Institution** with an initial capital of Rs. 20,000 cr to finance the infrastructure sector.
- Zero Coupon Bonds issued by Infrastructure Debt Fund (IDF) to be eligible for tax exemption.
- Extension of benefits of deduction of Rs.1.5 Lakh for interest paid on housing loans for 1 more year, i.e. till 31st March, 2022.
- Extension of Tax holiday of profits earned by developers of affordable housing project for 1 more year, i.e. till 31st March, 2022.



Annexure



	9MFY21		
Particulars (Rs. Cr.)	As on Date (With Restructuring)	Without impact of Restructuring	
Income from Operations	7241	7241	
Less:-Operating Expenses	5234	5234	
EBITDA	2007	2007	
Add:- Other Income	142	142	
Less:-Depreciation	932	682	
Less:- Finance Cost	237	237	
PBT	980	1230	



Thank You

CONTACT INFORMATION

Corporate Office: 11th & 12th floor, Hansalaya Building, 15, Barakhamba Road, New Delhi – 110001

e: investorrelations@dalmiabharat.com w: www.dalmiacement.com